

School Recognition - Phase 2

Work of the School Recognition Workgroup

(SBE – EOGOAC – OSPI)

January 21, 2020

Introduction

Statutory Direction: 28A.657.110(2)

(2) The state board of education shall develop a Washington achievement index (WSIF) to identify schools and school districts for recognition, for continuous improvement, and for additional state support. The index (WSIF) shall be based on criteria that are fair, consistent, and transparent.

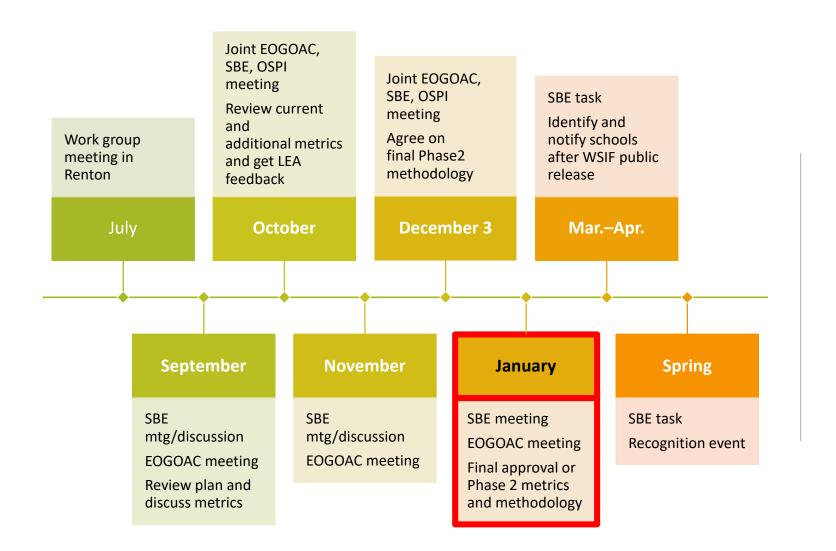
Performance shall be measured using **multiple outcomes and indicators** including, but not limited to, graduation rates and results from statewide assessments. The index (WSIF) shall be developed in such a way as to be **easily understood** by both employees within the schools and school districts, as well as parents and community members.

It is the legislature's intent that the index (WSIF) provide feedback to schools and school districts to self-assess their progress, and enable the **identification of schools with exemplary performance** and those that need assistance to overcome challenges in order to achieve exemplary performance.

Statutory Direction: 28A.657.110(3)

(3) The state board of education, in cooperation with the office of the superintendent of public instruction, shall **annually recognize** schools for **exemplary performance** as measured on the Washington achievement index (WSIF).

The state board of education shall have ongoing collaboration with the educational opportunity gap oversight and accountability committee regarding the measures used to measure the closing of the achievement gaps and the recognition provided to the school districts for closing the achievement gaps.



Timeline

Communications

- Expand deliberate messaging regarding State Recognized Schools
- Promote share-able stories about successful strategies happening in Washington schools and districts
- Build understanding and awareness of State Recognized Schools and the criteria used to identify those schools
- Bolster unified, co-brand of the State Recognized Schools program

Goals









2018-19 Washington State-Recognized School

The Washington State Board of Education Educational Opportunity Gap Oversight and Accountability Committee The Office of Superintendent of Public Instruction



Brand

December 2019	Joint meeting	 Presentation of Communications Plan draft I Presentation of draft data highlight one-pagers Establish Date and Venue options for Recognition Event
January 2020	Pre-liminary message: Here's what's happening!	State Recognized Schools are going to be announced soon!
February (all month)	17-18 State Recognized Schools promotional campaign	Features of 17-18 recognized schools
March TBD	Letter/Email: Your school has been recognized!	 Superintendents and ESD Superintendents first Followed by letter to School principal/leadership
April TBD	School Recognition Week	 Proclamation by legislators in the Work Group Events to be held (3-4) around the state

Roll-out

Phase 2 Final Methodology

Simulation using winter 2019 WSIF data

Phase 2 Combined Quantitative Model Achievement Growth **Closing Gaps** High performer in Best improvement School progress one year to the next or high multiple measures among schools student growth receiving support (3-YR Rollup) Disaggregated student groups All Students group No suggested No suggested changes to metrics changes to metrics **ELA Proficiency ELA Proficiency Math Proficiency** Math Proficiency ELA growth (SGP) ELA growth (SGP) Schools may also be No changes to the identified for Math growth (SGP) Math growth (SGP) Phase I Growth Route recognition based on Grad rate (4-YR) Grad rate (4-YR) using the All Students the performance of group. Extended Grad rate Extended Grad rate student groups. Regular Attendance Regular Attendance Dual credit participation **Dual credit participation** 9th graders on track 9th graders on track **EL Progress**

Phase 2 Model

Completed for the School Recognition Workgroup

How would the possible revisions impact the number of identified schools*?

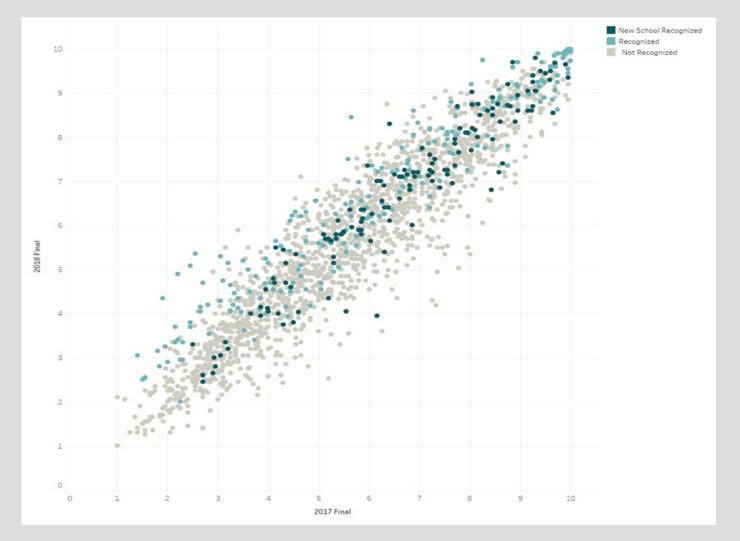
	Phase 1 Closing Gaps	Phase 1 Growth All Students	Phase 2 Growth Student Groups	Phase 1 Achievement	Total (Unique Schools)
Phase 1	108	48		69	216
Phase 2 - Final	108	48	226	69	354

*Note: simulation using the winter 2019 WSIF data.



Identification of schools along the performance continuum.

Schools that would be identified for recognition span the performance continuum as measured by the winter 2018 and winter 2019 WSIF values for the All Students group.





How many schools would be identified by Support Tier?

The Phase 2 methodology would identify 354 unique schools through at least one of the recognition routes.

58/354 schools (16 percent) were identified for Tier 2 or Tier 3 supports in the winter 2019 Washington School Improvement Framework.

	ES	MS	Comb	HS	Comb HS	Total
Tier 3 Comprehensive	11	1		11	6	29
Tier 2 Targeted >2 or Low EL Progress	24	4		1		29
Tier 1 Targeted 1-2	73	27		2	1	103
Foundational	119	21	8	28	17	193
Total	227	53	8	42	24	354



Does the demography of schools differ by identification status?

The demography of the 354 schools identified is very similar to the demography of schools not identified and to the Washington public schools.

	Native American	Asian	Black	Hispanic	Pacific Islander	White	Two or More	English Learner	Low Income	Special Education
Not Identified	2.6%	5.1%	4.2%	22.0%	0.9%	56.7%	7.7%	10.1%	45.5%	16.3%
Identified	1.3%	8.5%	3.9%	21.6%	0.9%	55.7%	8.1%	12.3%	41.7%	13.7%
Washington	2.3%	5.5%	4.1%	21.5%	0.9%	55.6%	7.6%	10.2%	44.0%	15.6%



What is the distribution of identified schools by ESD?

143/354 schools (42 percent) of the identified schools were in ESD 121, which is home to 33 percent of Washington public K-12 schools.

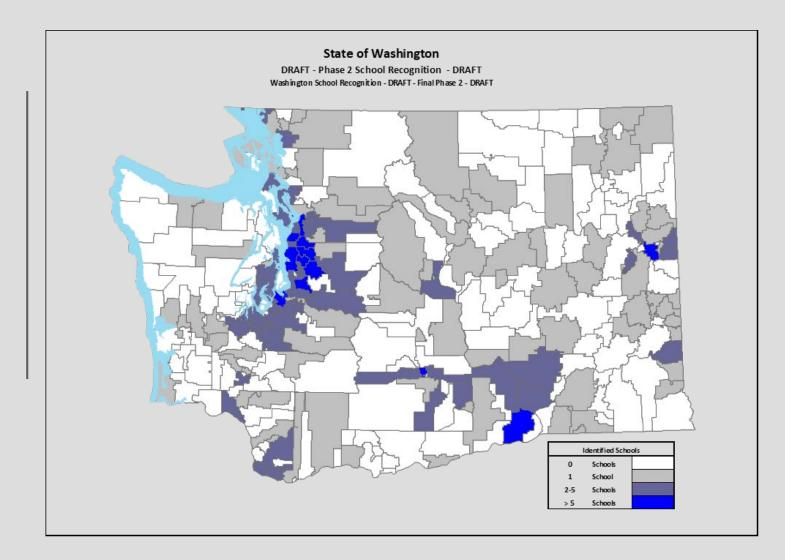
	ESD 101 Spokane	ESD 105 Yakima	ESD 112 Vancouver	ESD 113 Tumwater	ESD 114 Bremerton	ESD 121 Renton	ESD 123 Pasco	ESD 171 Wenatchee	ESD 189 Anacortes
Number of Schools Recognized	45	24	23	24	6	143	23	12	54
Percent of Recognized Schools by ESD	12.7	6.8	6.5	6.5	1.7	40.4	6.5	3.4	15.3
Percent of Total Schools by ESD	11.7	5.7	8.8	8.1	4.8	32.6	6.1	5.6	14.9



The 354 schools that would be identified are distributed across Washington and are most numerous in the Puget sound region.

Phase 2 Identified Schools:

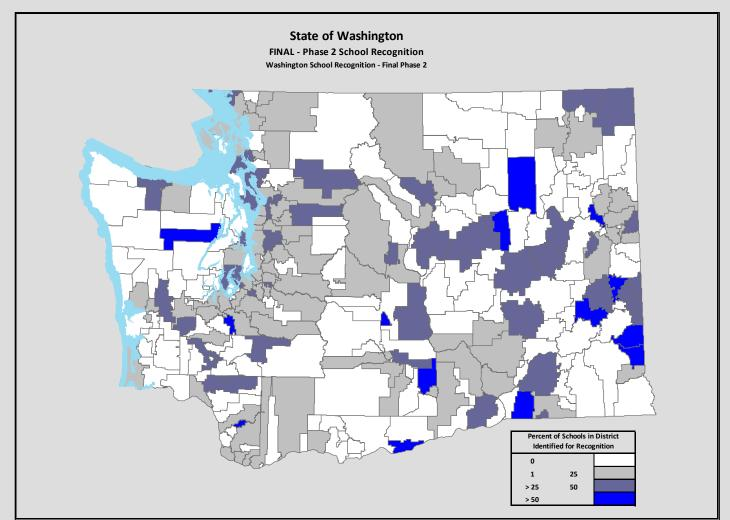
Number of schools identified for recognition in each school district?





Percentage of schools in a school district identified for recognition?

The 354 schools that would be identified are distributed across Washington and the percentage of identified schools in a district is higher in the central and eastern part of the state.



Phase 2 – Questions and Discussion

September	October	November	December	January	Feb	March/ April	Spring 2020
SBE meeting and discussion	Joint EOGOAC, SBE, OSPI meeting	SBE meeting and discussion	Joint EOGOAC, SBE, OSPI meeting	SBE meeting		SBE Task	SBE Task
EOGOAC meeting		EOGOAC meeting		EOGOAC meeting			
Review work plan and discuss metrics	Review current and additional metrics & get LEA feedback		Agree on final Phase 2 methodology	Final approval of Phase 2 metrics and methodology		Identify and notify schools after WSIF public release	Recognition event(s)

Phase 2 General Work Plan and Timeline