

THE WASHINGTON STATE BOARD OF EDUCATION

A high-quality education system that prepares all students for college, career, and life.

Title: School District Impacts of House Bill 2242 (McCleary)					
As related to:	☐ Goal One: Develop and support	☐ Goal Three: Ensure that every			
	policies to close the achievement and	student has the opportunity to meet			
	opportunity gaps.	career and college ready standards.			
	☐ Goal Two: Develop comprehensive	☑ Goal Four: Provide effective			
	accountability, recognition, and supports	oversight of the K-12 system.			
	for students, schools, and districts.	☐ Other			
Relevant to Board roles:	☐ Policy leadership	☐ Communication			
		☐ Convening and facilitating			
	□ Advocacy				
Policy considerations /	This is an update on McCleary and there is no board action associated with this				
Key questions:	section at this meeting.				
Relevant to business	None				
item:					
Materials included in	This section includes a PowerPoint from Office of Financial Management staff.				
packet:					
Synopsis:	Board members will be updated on an Office of Financial Management analysis of				
	the school district financial impacts of House Bill 2242 (McCleary).				



School District Impacts of HB 2242

Kate Davis & Cynthia Hollimon November 8, 2017

Property taxes increase in 2018 and more than 40% remain higher in 2019

2018

2019

2020





冷冷冷冷冷

State Property Tax \$ 0.87 \(\bar{\chap4} \)
Local School Levy no change

Net Change \$ 0.87 \(\bar{\chap4} \)

State Property Tax \$ 0.91 ↑

Local School Levy \$ -0.94 ↓

Net Change \$ -0.03 ↓

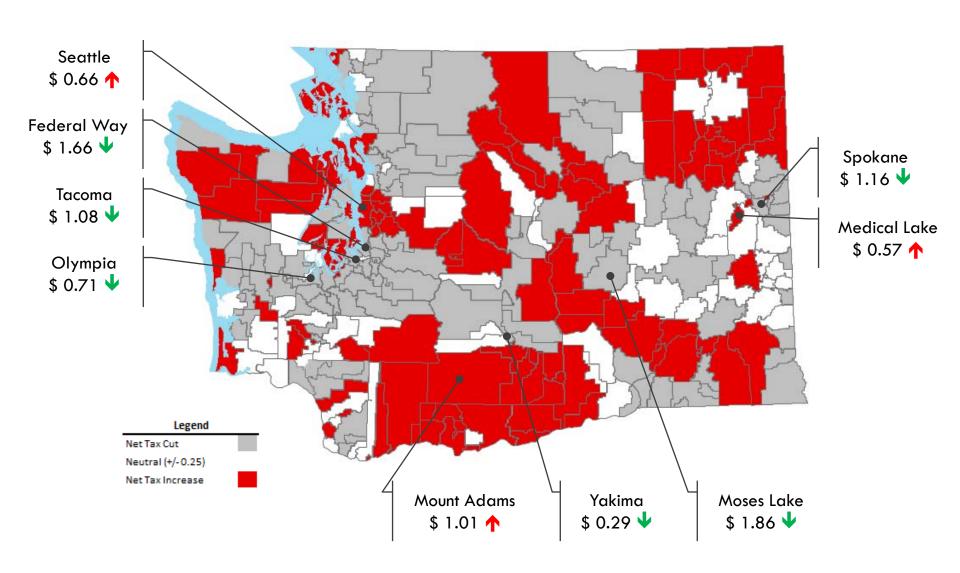
State Property Tax \$ 0.95 ↑

Local School Levy \$ -0.84 ↓

Net Change \$ 0.11 ↑

Estimates are statewide average rate changes

Tax changes vary widely across the state



What is the impact for school districts?

School Year 2019-20		Net New F	unding	Unre	estricted No	ew Funding
	Dollar	s (millions)	Percent	Dollars	s (millions)	Percent
Seattle	\$	82.8	12%	\$	47.1	8%
Federal Way	\$	36.3	14%	\$	13.4	6%
Tacoma	\$	20.6	6%	\$	(4.0)	-1%
Olympia	\$	2.4	2%	\$	(2.1)	-2%
Mount Adams	\$	2.2	23%	\$	1.2	17%
Yakima	\$	24.1	13%	\$	9.8	7%
Moses Lake	\$	9.4	9%	\$	2.1	3%
Spokane	\$	24.3	7%	\$	1.7	1%
Medical Lake	\$	3.2	17%	\$	2.0	14%

Common Concerns Among School Districts

- » Compensation
 - Regional factor
 - **×**Staff mix eliminated
 - Expectations of staff and community
- » School Levy
 - Not enough capacity
 - **★**The term "Enrichment"

Two Major Changes to How the State Funds Staff Salaries

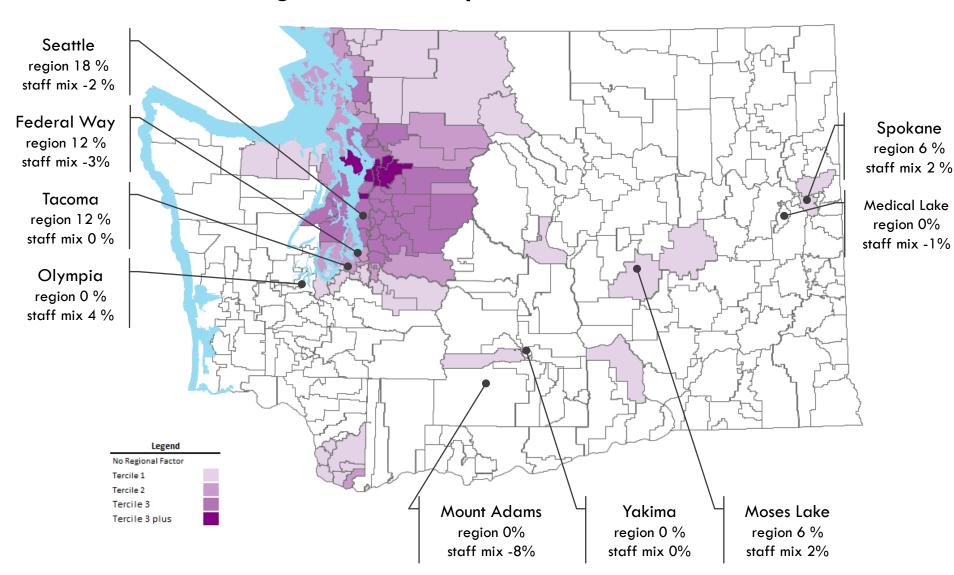
*Regional factor

- ➤ Hard boundaries create difficulties for districts on the breaking point
- Tied to property value rather than prevailing wages
- Methodology is not transparent and cannot be replicated
- Overburdens remaining levy capacity

×Staff mix eliminated


- Financial disincentive to hire experienced staff
- Combined with new maximums, places extra burden on levies
- Staff Mix and Regional Factor DO NOT align

Regional Compensation Factor



"Allowable" expenses create unfunded expectations of staff and community

Minimum Salary \$40,000



Creates a ripple effect for all other salaries

Maximum Salary \$90,000



The most experienced person in each district expects the new maximum salary

Assignment Pay 10 %



Counselors, Librarians, Nurses, and Teachers in STEM, bilingual, and special education expect 10% higher salaries

Supplemental Contracts



Districts still have supplemental contracts for additional time, responsibilities, and incentives

What happened to school levy capacity?

		urrent / & LEA		lew & LEA	Percent Change
Seattle	\$	200	\$	135	-33 %
Federal Way	\$	65	\$	35	-47 %
Tacoma	\$	96	\$	43	-55 %
Olympia	\$	25	\$	15	-40 %
Mount Adams	\$	1.0	\$	0.9	-8 %
Yakima	\$	32	\$	24	-24 %
Moses Lake	\$	23	\$	13	-43 %
Spokane	\$	85	\$	45	-47 %
Medical Lake	\$	2.9	\$	2.8	-3 %
dollars in millions					

School Enrichment Levy

- » The word "Enrichment"
 - > to supply with riches, wealth, abundant or valuable possessions
- » Enrichment levies may be used to supplement basic education
 - > Prototypical school staffing
 - > Special education
- » Examples of programs funded through enrichment levies
 - > Pre-School for all 4 year olds
 - > After-school and Saturday programs for credit retrieval
 - > PSAT/SAT for all students
 - > Specialty course offerings
 - > Assessment of students' abilities in early grades

Budget Proposals from Last Session

	Governor	Senate	House	Final
New State Funding	\$ 9.5 billion	\$ 7.7 billion	\$ 7.1 billion	\$ 7.0 billion
Change in Local M&O Levy	\$ -820 million	\$ -3.2 billion	\$ -850 million	\$ -1.4 billion
Net change in school funding	\$ 8.7 billion	\$ 4.5 billion	\$ 8.0 billion	\$ 5.6 billion
Average change per student per school year	\$ 2,092	\$ 1,194	\$ 2,028	\$ 1,257
Change in Local M&O Levy (NO levy after 2019)		\$ 5.1 billion		
Net change in school funding		\$ 2.6 billion		
Average change per student per school year		\$ 765		